
C. Slime Mold


(Dictyostelium discoideum) "Dicty"

1

Complete Life Cycle



Self-organization in Bio-inspired Robotics



R. Pfeifer et al., Science 318, 1088 -1093 (2007)



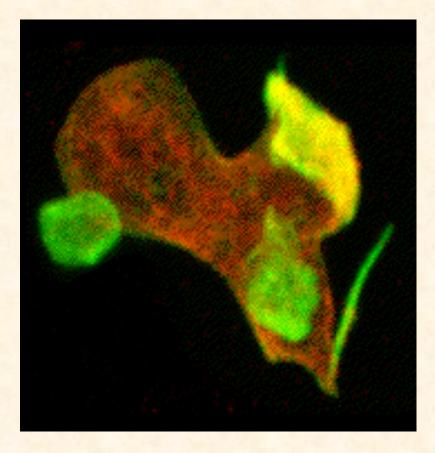
9/16/09 Published by AAAS

Self-copying Robot (2005)



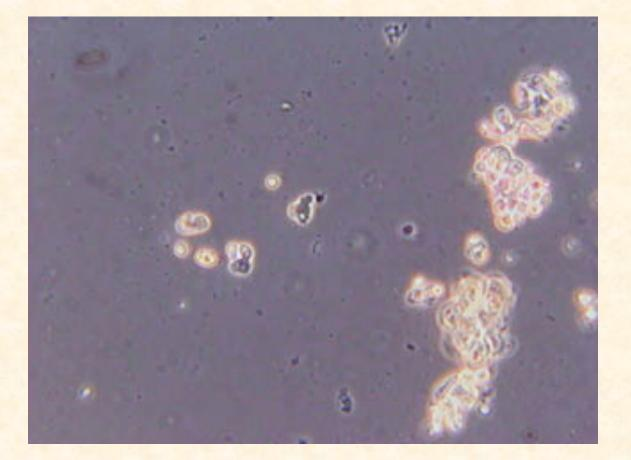
- Hod Lipson, Cornell
- Programmable blocks
- 2 swiveling pyramidal halves
- Magnetic connections
- 10 cm across
- One stack can assemble another

Amoeba Stage



- Single cell
- Lives in soil
- Free moving
- Engulfs food (bacteria)
- Divides asexually

Amoebas




Aggregation Stage



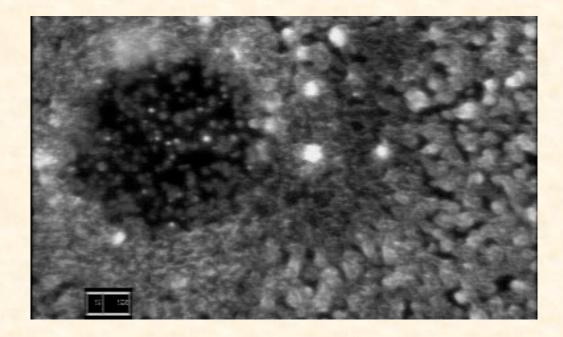
- Triggered by exhaustion of food
- Aggregate by *chemotaxis*
- Form expanding concentric rings and spirals
- Up to 125 000 individuals

Spiral Waves



- Spiral accelerate cell aggregation (18 vs. 3 µm/min.)
- Waves propagate 120 60 μm/min.
- 1 frame = 36 sec.

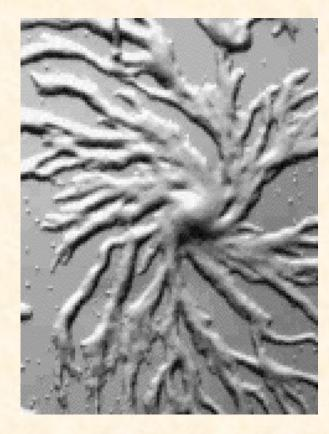
Center of Spiral



- Mechanisms of spiral formation are still unclear
- Involves symmetry breaking
- 1 frame = 10 sec.

9/16/09

Stream Formation Stage



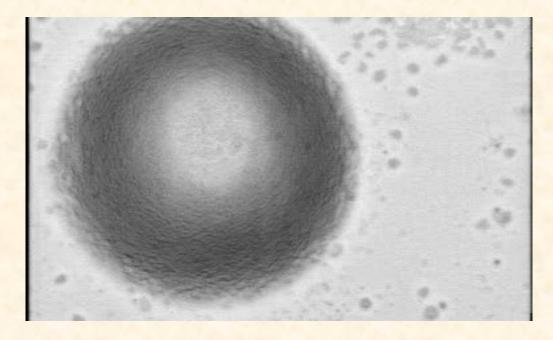
- Streams result from dependence of wave propagation velocity on cell density
- Breaks symmetry
- As density increases, begin to adhere
- Begin to form *mound*

Mound Stage



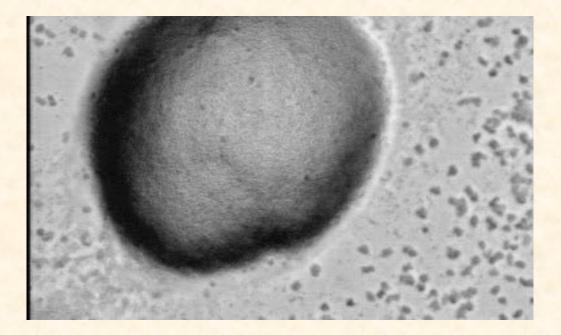
- Cells differentiate
- Some form an elongated finger

Concentric Waves in Mounds



- Concentric or spiral waves
- Mound comprises 10³ to 10⁵ cells
- Cells begin to differentiate
- 1 frame = 20 sec.

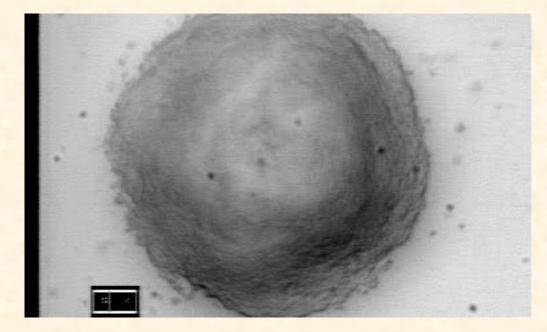
Multiple Centers



- Multiple pacemakers
- Wave fronts mutually extinguish (typical of excitable media)
- One center eventually dominates

(video < Zool. Inst., Univ. München)

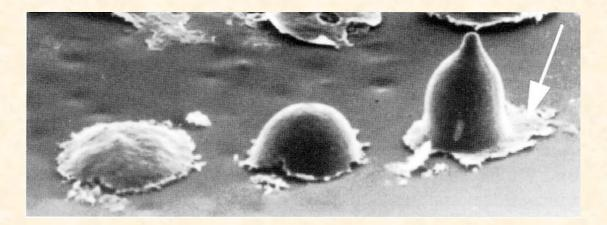
Multi-armed Spirals



- This mound has 5 spiral arms
- Up to 10 have been observed

9/16/09

Formation of Acellular Sheath



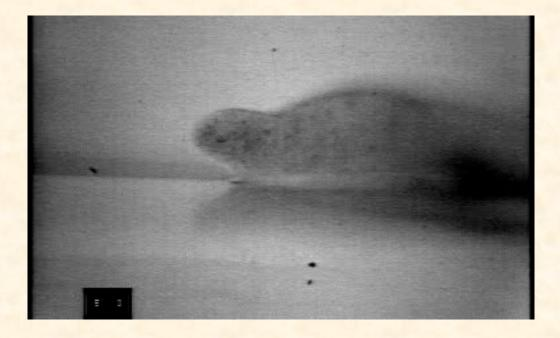
- Composed of cellulose & a large glycoprotein
- Covers mound and is left behind slug as trail
- Function not entirely understood:
 - protection from nematodes (worms)
 - control of diffusion of signaling molecules

Slug Stage



- Prestalk elongates, topples, to form slug
- Behaves as single organism with 10⁵ cells
- Migrates; seeks light; seeks or avoids heat
- No brain or nervous system

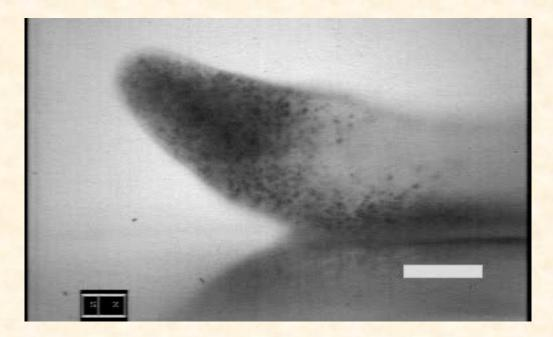
Movement of Young Slug



- Time-lapse (1 frame = 10 sec.)
- Note periodic up-and-down movement of tip

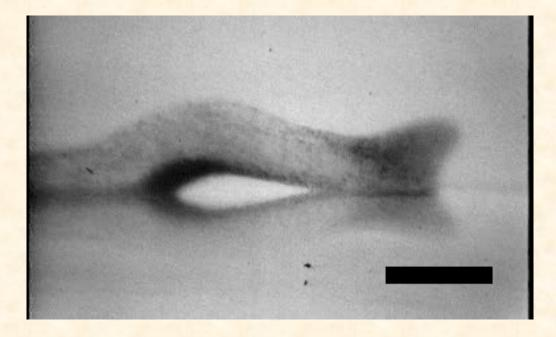
9/16/09

Movement of Older Slug



- Note rotating prestalk cells in tip
- Pile of anterior-like cells on prestalk/prespore boundary
- Scale bar = $50 \mu m$, 1 frame = 5 sec.

Migration of Older Slug



• Scale bar = $100 \mu m$, 1 frame = 20 sec.

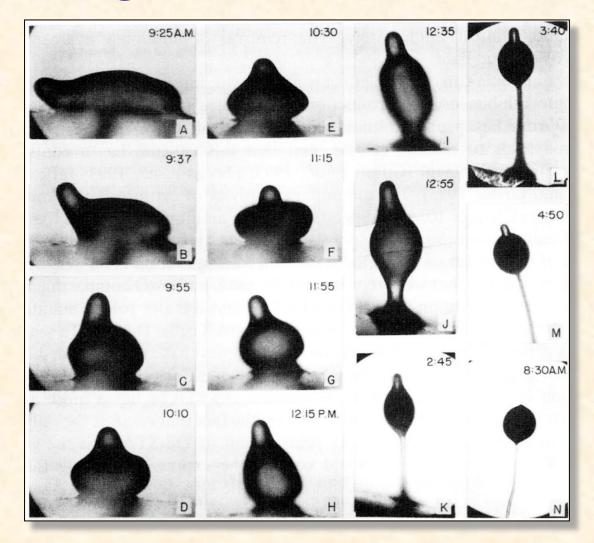
9/16/09

Culmination Stage

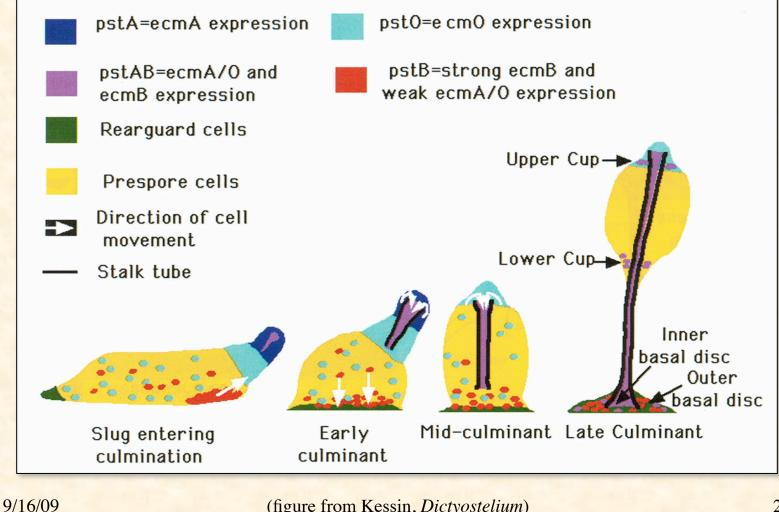


- Cells differentiate into base, stalk, and spores
- Prestalk cells form rigid bundles of cellulose & die
- Prespore cells (at end) cover selves with cellulose & become dormant

Stages of Culmination

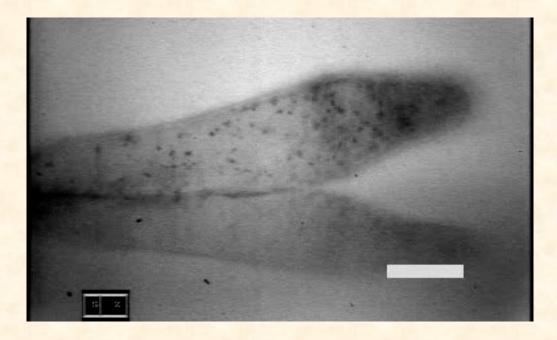


Cell Differentiation at Culmination



(figure from Kessin, *Dictyostelium*)

Early Culmination



- During early culmination all cell in prestalk rotate
- Scale bar = $50 \mu m$, 1 frame = 25 sec.

9/16/09


Late Culmination



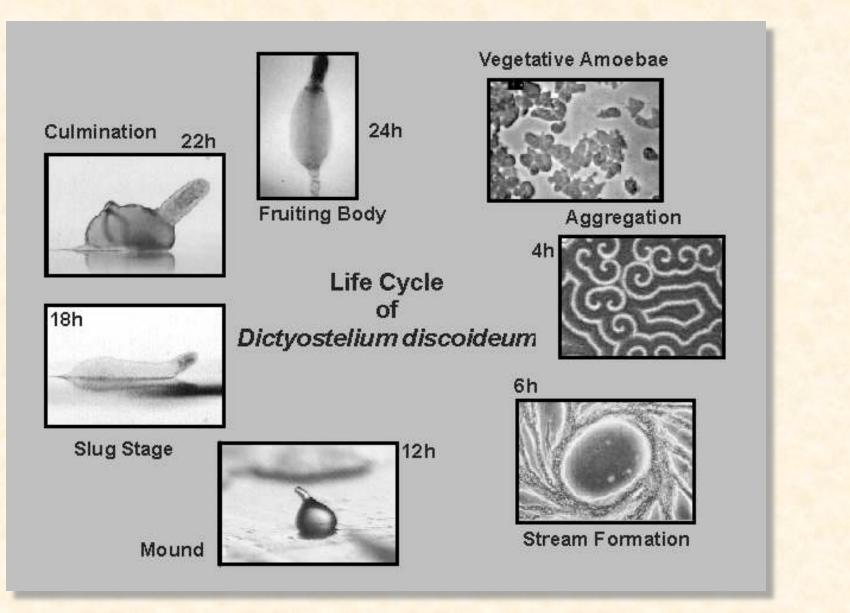
- Vigorous rotation at prestalk/prespore boundary
- Scale bar = $100 \mu m$, 1 frame = 10 sec.

9/16/09

Fruiting Body Stage



- Spores are dispersed
- Wind or animals carry spores to new territory
- If sufficient moisture, spores germinate, release amoebas
- Cycle begins again

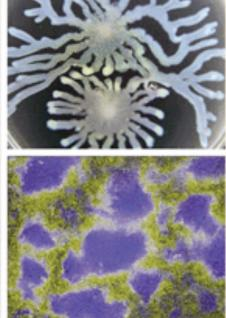


Cooperation and Altruism in Dicty

- Cooperation is essential to Dicty signaling and aggregation
- "Altruism" is essential in stalk formation
- How is cooperation encouraged and cheating discouraged?
- In one case the same gene prevents cheating and allows cohesion
- Green-beard genes?

Microbial Cooperation and Altruism









Published by AAAS

E. Pennisi Science 325, 1196-1199 (2009)

Slime Mold Solving Maze

| a classical contraction of the second | AG | | | | |
|--|-----------|------|----|----|-----------|
| b d | | None | β1 | β2 | β1, β2 |
| | None | 2 | 0 | 0 | 0 |
| | α1 | 0 | 0 | 0 | 0 |
| | α2 | 0 | 5 | 6 | 3 |
| AG AG | α1, α2 | 0 | 0 | 0 | 3 |

- Different slime mold: Physarum polycephalum
- Lengths: $\alpha 1$ (41mm), $\alpha 2$ (33), $\beta 1$ (44), $\beta 2$ (45)
- AG = food sources
- (a) initial, (b) exploring possible connections (4 hrs), (c) shortest (4 more)

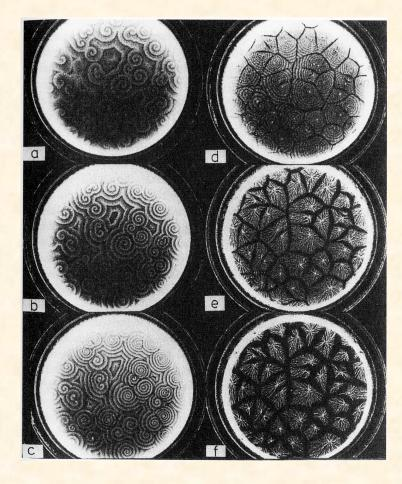
Slime Mold-Controlled Robot

- Robot sensors relayed to remote computer
- Light shined on slime mold
- Slime mold retracts
- Motion tracked and used to control robot
- Physarum polycephalum



(Klaus-Peter Zauner, University of Southampton, UK, 2006)

Emergent Patterns During Aggregation




- a-c. As aggregate, wave lengths shorten
- d. Population divides into disjoint domains
- e-f. Domains contract into "fingers" (streaming stage)

fig. from Solé & Goodwin

Belousov-Zhabotinski Reaction



Hodgepodge Machine



Demonstration of Hodgepodge Machine

Run NetLogo B-Z Reaction Simulator

or

Run Hodgepodge simulator at CBN Online Experimentation Center

<mitpress.mit.edu/books/FLAOH/cbnhtml/java.html>

Universal Properties

- What leads to these expanding rings and spirals in very different systems?
- Under what conditions do these structures form?
- What causes the rotation?
- These are all examples of *excitable media*



Read Flake, ch. 18

