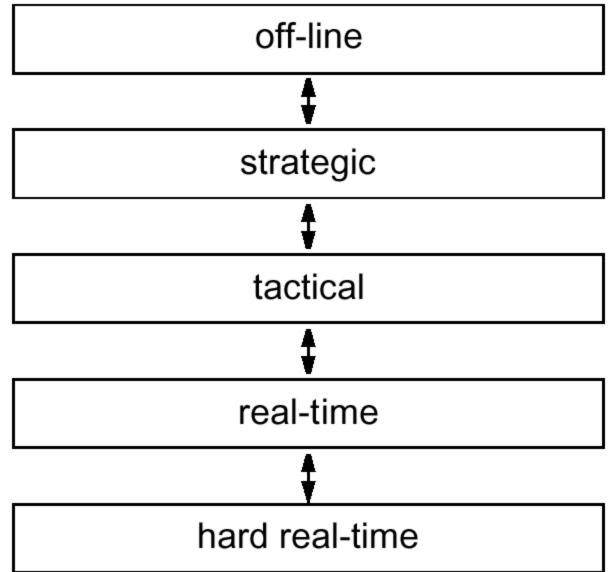
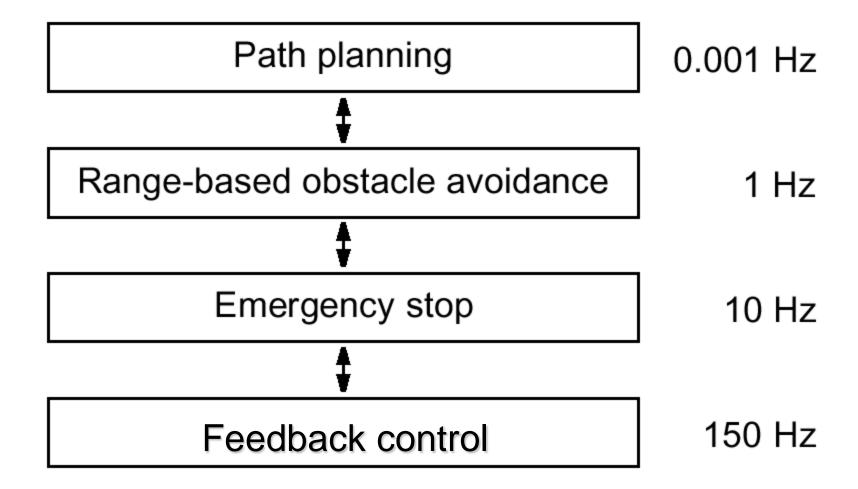
#### Now – let's consider overall robot control architecture

- Need to combine hard real-time control with higher-level planning
  - → temporal decomposition
- Need to combine multiple control capabilities (e.g., obstacle avoidance + go-to-goal)
  - **→** control decomposition

### Generic temporal decomposition

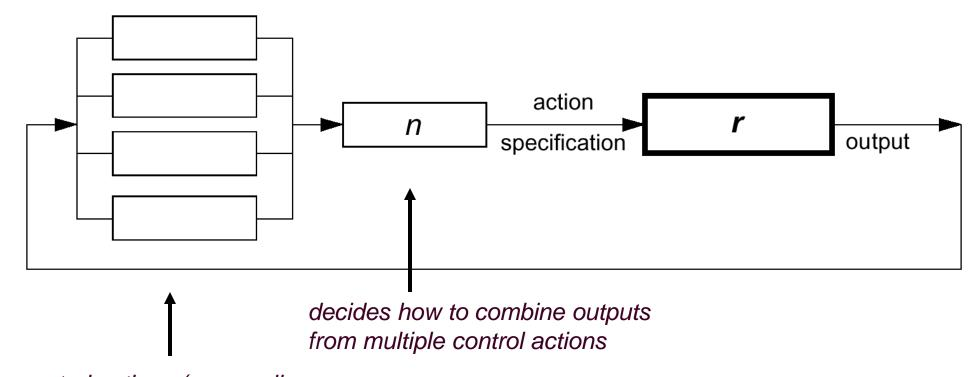


### 4-level temporal decomposition



#### **Control decomposition**

Parallel decomposition



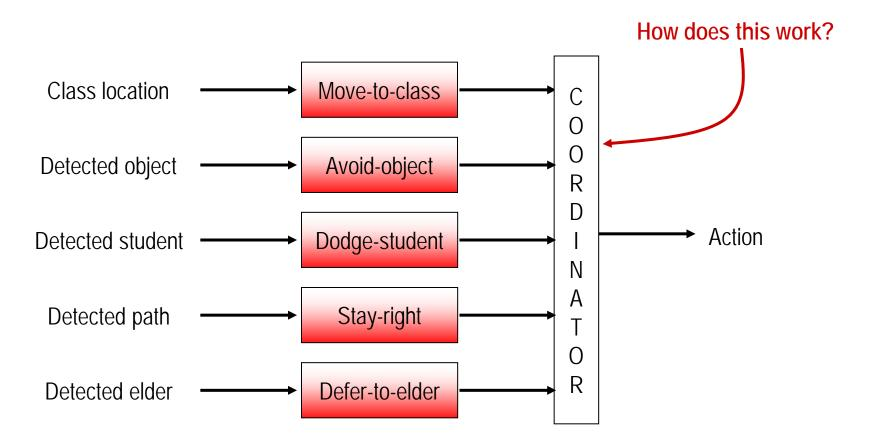
control actions (e.g., wallfollow, avoid obstacles, go-to-goal)

### Key question: How to combine multiple control modules?

- Consider a "Classroom Navigation Example":
- Here, student is going from one room to another. What is involved?
  - Getting to your destination from your current location
  - Not bumping into anything along the way
  - > Skillfully negotiating your way around other students who may have the same or different intentions
  - ➤ Observing cultural idiosyncrasies (e.g., deferring to someone of higher priority age, rank, etc.; or passing on the right (in the U.S.), ...)
  - Coping with change and doing whatever else is necessary

#### **Assembling Multiple Control Modules**

- Issue: When have multiple behaviors, how do we combine them?
- Think about in terms of: Navigation example



### Key question: How to combine multiple control modules?

- Switched parallel: at any instant, the output is from one specific module
  - Advantage: If switching is rare, then it is easy to characterize result
  - Disadvantage: If switching is frequent, resulting robot behavior may be unstable

- Mixed parallel: at any instant, control is shared between multiple modules
  - Advantages: More general, can achieve multiple objectives at once
  - ➤ Disadvantages: More difficult to predict outcome; can cause unstable behavior

### **Notation for Combining "Behaviors" (i.e., control modules)**

- S denotes vector of all stimuli,  $s_i$ , relevant for each behavior  $\beta_i$  detectable at time t.
- **B** denotes a vector of all active behaviors  $\beta_i$  at a given time t
- G denotes a vector encoding the relative strength or gain  $g_i$  of each active behavior  $\beta_i$ .
- **R** denotes a vector of all responses  $\mathbf{r}_i$  generated by the set of active behaviors.
- Behavioral coordination function C is defined such that:

$$\rho = C(G \times B(S))$$

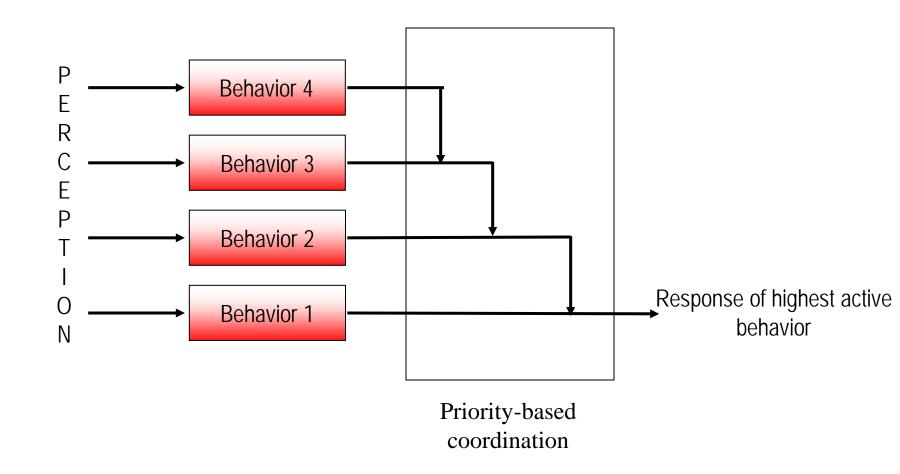
or, alternatively:

$$\rho = C(G \times R)$$
 (where B(S) (i.e., behavior B with sensor input S) outputs response R)

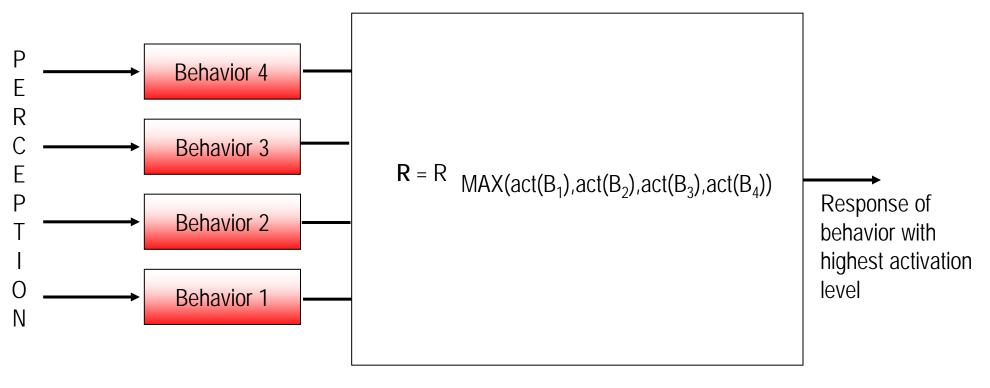
# Competitive (i.e., "Switched Parallel") Methods for Defining Combination Function, C

- Provide a means of coordinating behavioral response for conflict resolution
- Can be viewed as "winner take all"
- Arbitration can be:
  - > Fixed prioritization
  - > Action selection
  - ➤ Vote generation

### Competitive Method #1: Arbitration via Fixed Prioritization



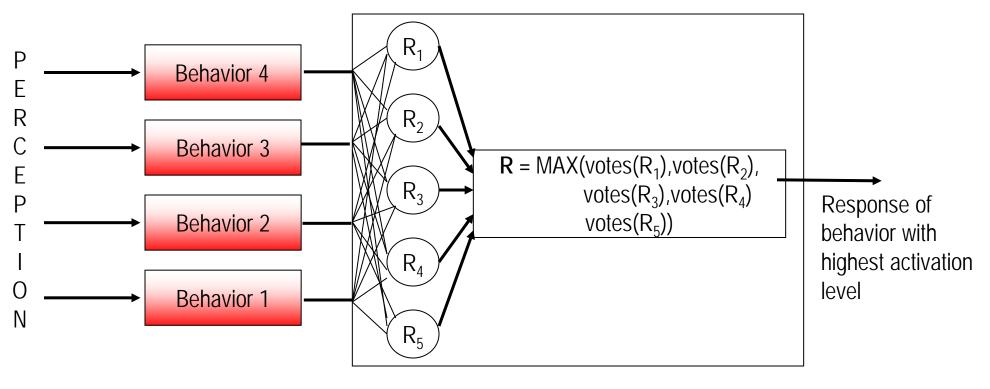
#### **Competitive Method #2: Arbitration via Action Selection**



Action-Selection coordination

Behaviors compete through use of activation levels driven by agent's goals

#### Competitive Method #3: Arbitration via Voting



Voting-based coordination

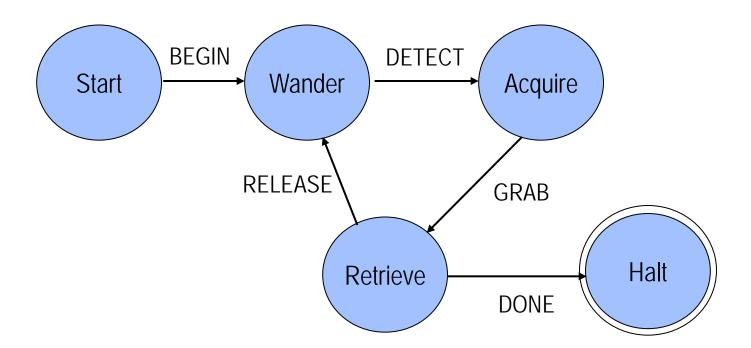
- Pre-defined set of motor responses;
- Each behavior allocates votes (in some distribution) to each motor response
- Motor response with most votes is executed

## Competitive Method #4: Sequencing based on Finite State Automata

- As an example to consider, let's look at robotic foraging
- Foraging:
  - > Robot moves away from home base looking for attractor objects
  - When detect attractor object, move toward it, pick it up, and return it to home base
  - > Repeat until all attractors in environment have been returned home
- High-level behaviors required to accomplish foraging:
  - Wander: move through world in search of an attractor
  - Acquire: move toward attractor when detected
  - Retrieve: return the attractor to the home base once required

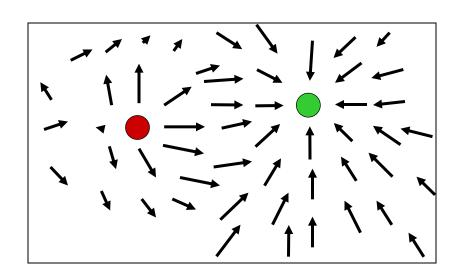
#### Competitive Method #4: Sequencing based on FSA (con't.)

- Can sequence behaviors if one activity needs to be completed before another.
- Example: Foraging Finite State Automata (FSA) diagram:



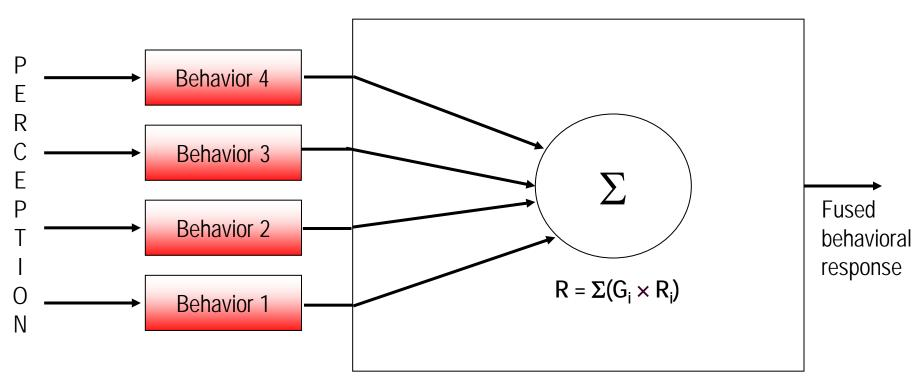
# Cooperative (i.e., "Mixed Parallel") Methods for Defining Combination Function, C

- Behavioral fusion provides ability to concurrently use the output of more than one behavior at a time
- Central issue: finding representation amenable to fusion
- Common method:
  - ➤ Vector addition using potential fields
  - ► Recall potential field approach:



## **Cooperative Method:**

#### **Behavioral Fusion via Vector Summation**



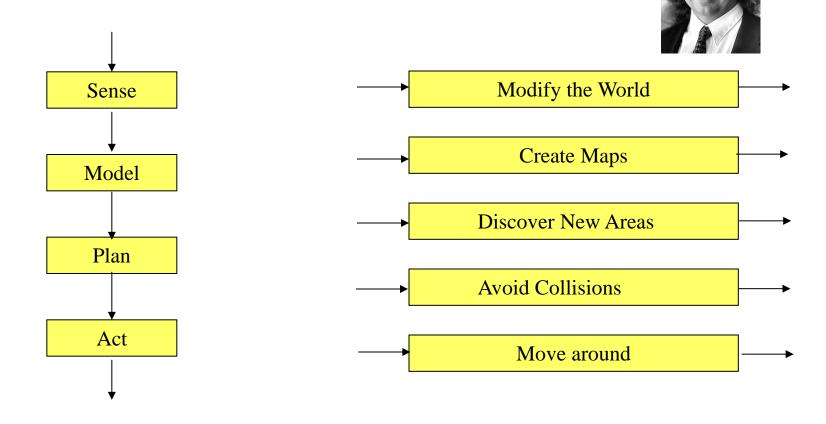
Behavioral fusion

#### **Summarizing Behavior Coordination**

- Two main strategies:
  - Competitive
    - Fixed prioritization
    - Action selection
    - o Voting
    - o Sequencing
    - o Etc.
  - Cooperative
    - Vector addition
    - o Etc.
- Can also have combination of these two

## Case Study: Subsumption Architecture Example of Competitive (Switched Parallel) Combination

• Developed in mid-1980s by Rodney Brooks, MIT



Old Sense-plan-act model

New subsumption model

#### **Tenets of the Subsumption Architecture**

- Complex behavior need not be the product of a complex control system
- Intelligence is in the eye of the observer
- The world is its own best model
- Simplicity is a virtue
- Robots should be cheap
- Robustness in the presence of noisy or failing sensors is a design goal
- Planning is just a way of avoiding figuring out what to do next
- All onboard computation is important
- Systems should be built incrementally
- No representation. No calibration. No complex computers. No high-bandwidth communication.

## **Categorization of Subsumption Architecture**

Name	Subsumption architecture
Background	Well-known early reactive architecture
Precursors	Braitenberg (1984), Walter (1953)
Principal design method	Experimental
Developer	Rodney Brooks (MIT)
Response encoding	Predominantly discrete (rule-based)
Coordination method	Competitive (priority-based arbitration via inhibition and suppression)
Programming method	Old method uses AFMs; newer method uses Behavior Language
Robots fielded	Allen, Genghis, Squirt, Toto, Seymour, Polly, etc.
References	Brooks 1986; Brooks 1990

## **MIT's Subsumption Robots**

- Allen
- Tom and Jerry
- Genghis and Attila
- Squirt
- Herbert
- Toto
- Seymour
- Tito
- Polly
- Cog

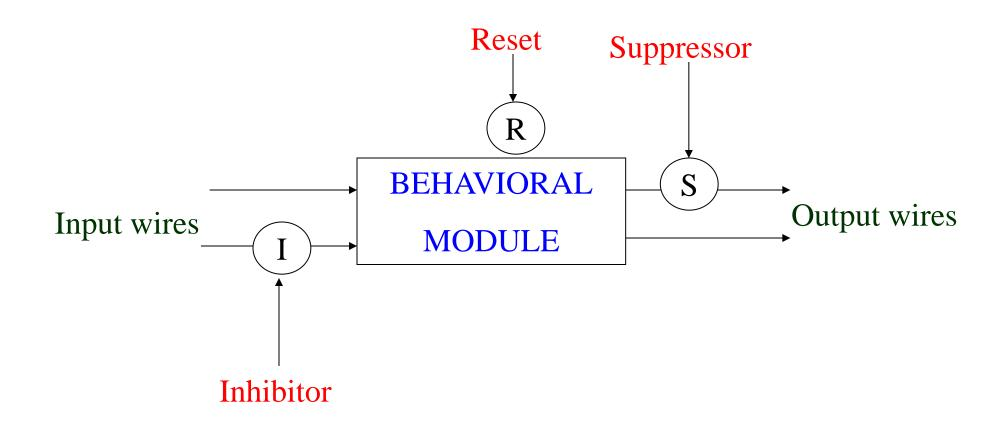




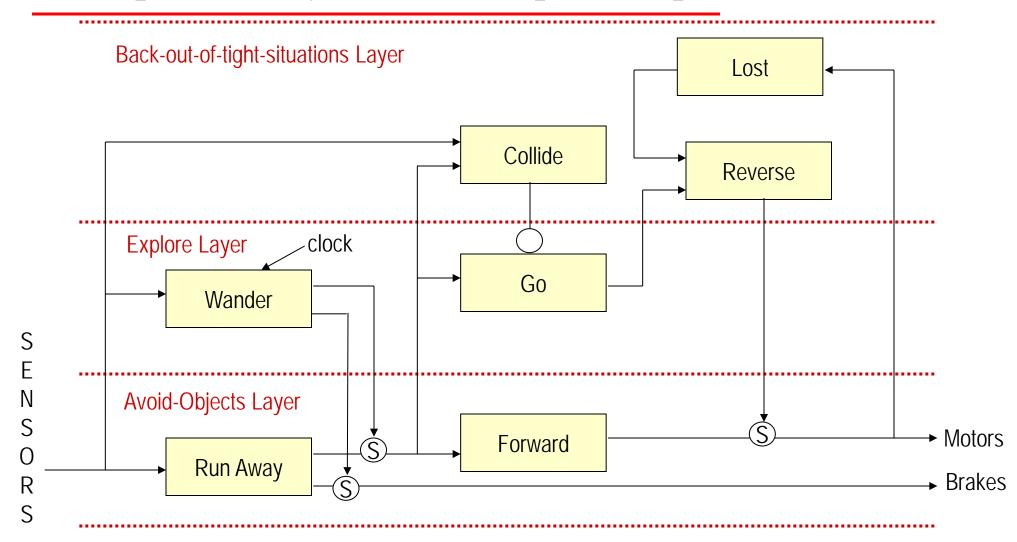
#### **Coordination in Subsumption**

- "Subsumption" comes from coordination process used between layered behaviors of architecture
- Complex actions subsume simpler behaviors
- Fixed priority hierarchy defines topology
- Lower levels of architecture have no "awareness" of upper levels
- Coordination has two mechanisms:
  - ➤ Inhibition: used to prevent a signal being transmitted along an AFSM wire from reaching the actuators
  - Suppression: prevents the current signal from being transmitted and replaces that signal with the suppressing message

# Subsumption Based on Augmented Finite State Machines (AFSM)



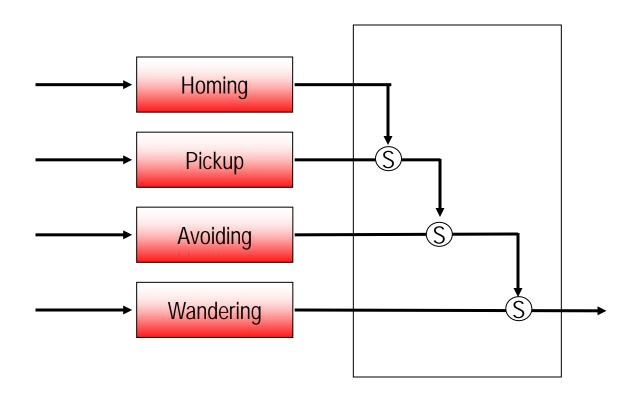
### **Example of 3-Layered Subsumption Implementation**



#### **Foraging Example**


- Behaviors Used:
  - **►** *Wandering:* move in a random direction for some time
  - ➤ Avoiding:
    - oTurn to the right if the obstacle is on the left, then go
    - oTurn to the left if the obstacle is on the right, then go
    - oAfter three attempts, back up and turn
    - oIf an obstacle is present on both sides, randomly turn and back up
  - Pickup: Turn toward the sensed attractor and go forward. If at the attractor, close gripper.
  - ► Homing: Turn toward the home base and go forward, otherwise if at home, stop.

### **Organization for Subsumption-Based Foraging Robot**



### **Genghis Subsumption Design**

- Behavioral layers implemented:
  - > Standup
  - > Simple walk
  - Force balancing
  - Leg lifting
  - **Whiskers**
  - > Pitch stabilization
  - > Prowling
  - > Steered prowling

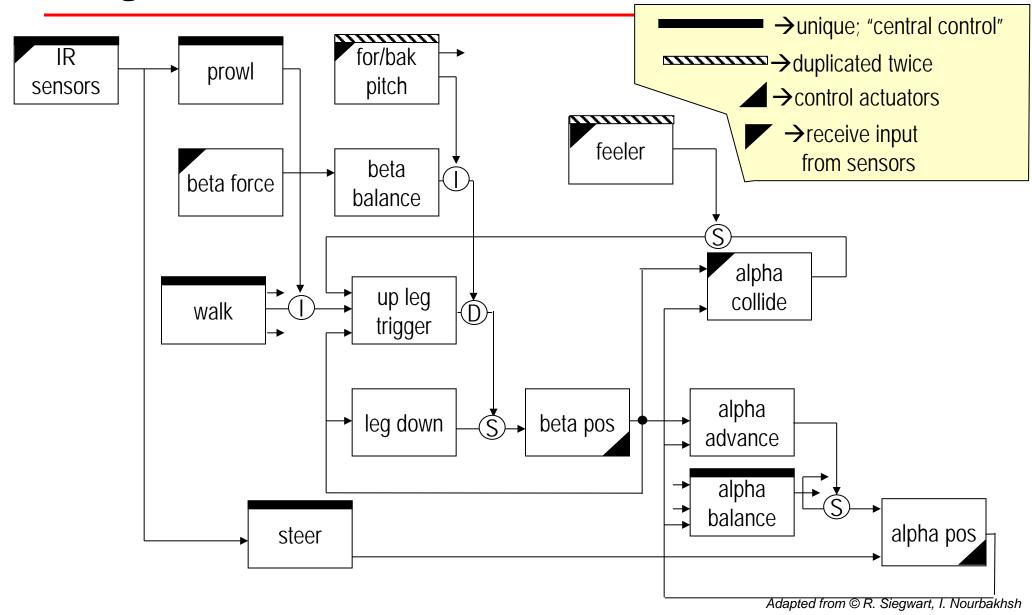


#### Two motors per leg:

 $\alpha$  = *advance*, which swings leg back and forth

 $\beta$  = *balance*, which lifts leg up and down

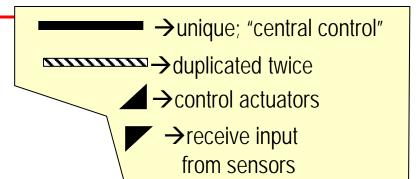
#### **Genghis AFSM Network**

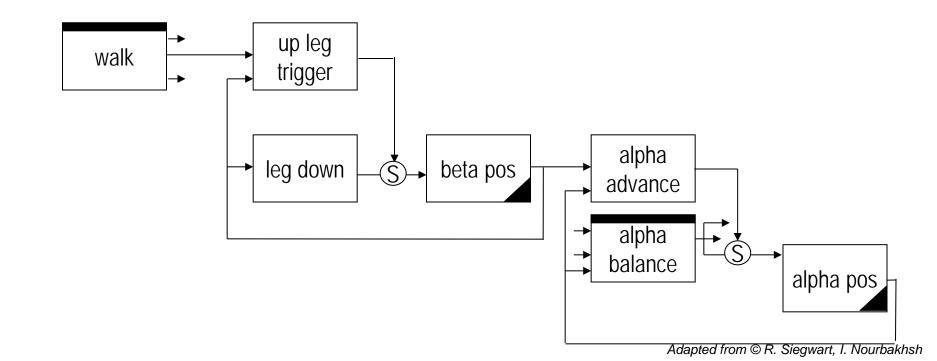


#### "Core Subset" of Genghis AFSM Network

Enables robot to walk without any feedback:

- Standup
- Simple walk





#### **Evaluation of Subsumption**

#### • Strengths:

- ➤ Hardware retargetability: Subsumption can compile down directly onto programmable-array logic circuitry
- Support for parallelism: Each behavioral layer can run independently and asynchronously
- Niche targetability: Custom behaviors can be created for specific task-environment pairs

#### • Null (not strength/not weakness):

- Robustness: Can be successfully engineered into system but is often hard-wired and hard to implement
- Timeliness for development: Some support tools exist, but significant learning curve exists

#### • Weaknesses:

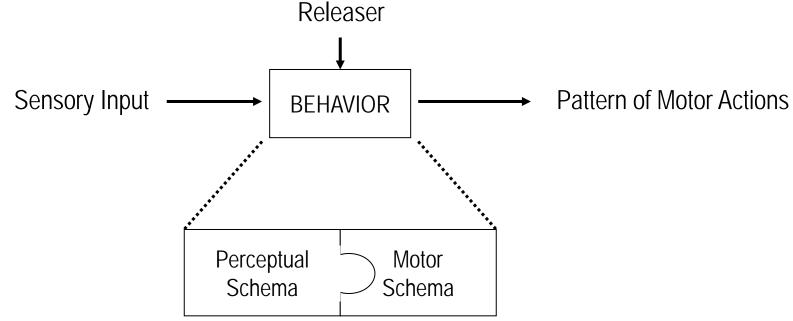
- ► Run time flexibility: priority-based coordination mechanism, ad hoc aspect of behavior generation, and hard-wired aspects limit adaptation of system
- Support for modularity: behavioral reuse is not widely done in practice

## Example of Cooperative (i.e., mixed parallel) Combination Motor Schemas (with Potential Fields)

- Motor Schemas -- Based upon schema theory:
  - Explains motor behavior in terms of concurrent control of many different activities
  - > Schema stores both how to react and the way that reaction can be realized
  - > A distributed model of computation
  - Provides a language for connecting action and perception
  - Activation levels are associated with schemas that determine their readiness or applicability for acting
  - Provides a theory of learning through acquisition and tuning

#### **Motor Schemas**

- Developed by Arkin in 1980s
- Based on biology's schema theory
- Behavioral responses are all represented as vectors generated using a potential fields approach
- Coordination is achieved by vector addition



## **Categorization of Motor Schemas**

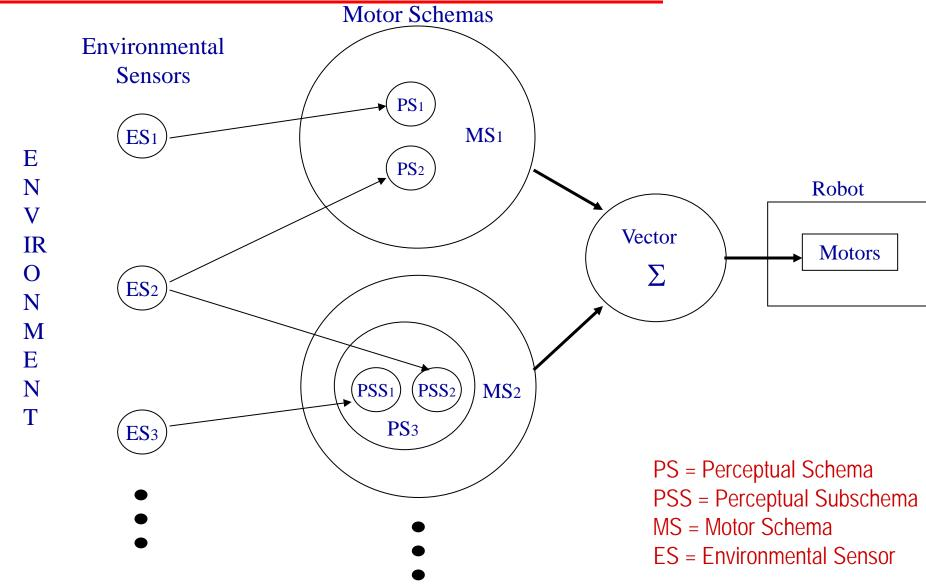
Name	Motor Schemas
Background	Reactive component of AuRA Architecture
Precursors	Arbib (1981); Khatib (1985)
Principal design method	Ethologically guided
Developer	Ronald Arkin (GaTech)
Response encoding	Continuous using potential field analog
Coordination method	Cooperative via vector summation and normalization
Programming method	Parameterized behavioral libraries
Robots fielded	HARV, George, Ren and Stimpy, Buzz, blizzards, mobile manipulator, etc.
References	Arkin (1987), Arkin (1989), Arkin (1992)



# Differences of Motor Schemas versus Other Behavioral Approaches

- Behavioral responses are all represented as vectors generated using a potential fields approach
- Coordination is achieved by vector addition
- No predefined hierarchy exists for coordination; instead, behaviors are configured at run-time
- Pure arbitration is not used; each behavior can contribute in varying degrees to robot's overall response

#### **Perception-Action Schema Relationships**



#### **Defined Motor Schemas**

- Move-ahead
- Move-to-goal
- Avoid-static-obstacle
- Dodge
- Escape
- Stay-on-path
- Noise
- Follow-the-leader
- Probe
- Dock
- Avoid-past
- Move up, move-down, maintain altitude
- Teleautonomy

Each of these is defined as a potential field of output vector responses.

# Schema-Based Robots (Mostly at Georgia Tech)

- HARV
- George
- Ren and Stimpy
- Buzz
- Io, Callisto, Ganymede
- Mobile manipulator



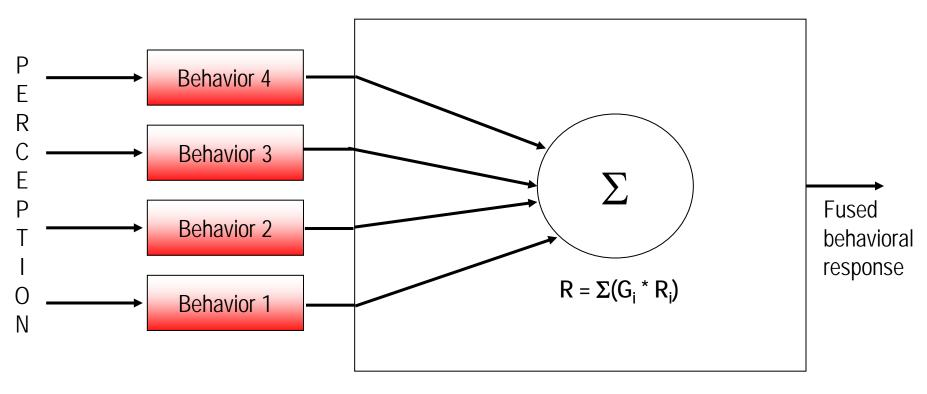
Io, Callisto, Ganymede

# **Output of Motor Schemas Defined as Vectors**

- Output Vector: consists of both orientation and magnitude components
- V<sub>magnitude</sub> denotes magnitude of resultant response vector
- V<sub>direction</sub> denotes orientation



# Motors Schemas Achieve Behavioral Fusion via Vector Summation

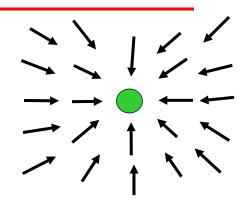


Behavioral fusion

# **Example Motor Schema Encodings**

## • Move-to-goal (ballistic):

 $V_{magnitude} = fixed \ gain \ value$  $V_{direction} = towards \ perceived \ goal$ 



#### • Avoid-static-obstacle:

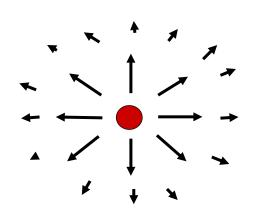
$$V_{magnitude} = \begin{cases} 0 & \text{for } d > S \\ \frac{S - d}{S - R} * G & \text{for } R < d \le S \\ \infty & \text{for } d \le R \end{cases}$$

where S = sphere of influence of obstacle

R = radius of obstacle

G = gain

d = distance of robot to center of obstacle



# **More Motor Schema Encodings**

### • Stay-on-path:

$$V_{magnitude} = \begin{cases} P & \text{for } d > (W/2) \\ \frac{d}{W/2} * G & \text{for } d \le (W/2) \end{cases}$$

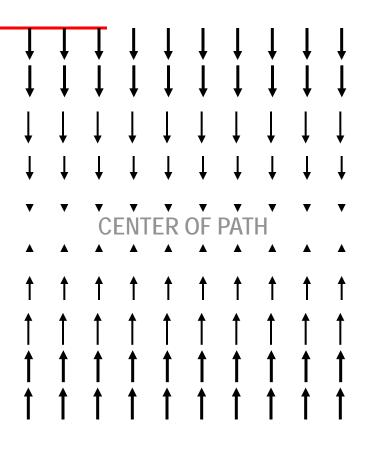
#### where:

 $W = width \ of \ path$ 

P = off-path gain

G = on-path gain

D = distance of robot to center of path



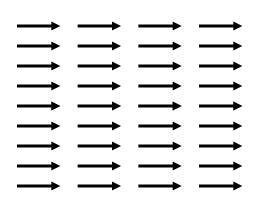
 $V_{direction} = along \ a \ line from \ robot \ to \ center \ of \ path, \ heading \ toward \ centerline$ 

# More Motor Schema Encodings (con't.)

#### Move-ahead:

 $V_{\text{magnitude}} = fixed gain value$ 


 $V_{direction} = specified compass direction$ 



#### • Noise:

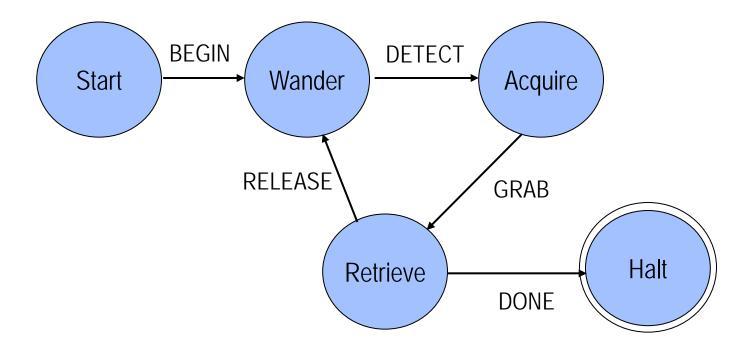
 $V_{magnitude} = fixed gain value$ 

V<sub>direction</sub> = random direction changed every p time steps

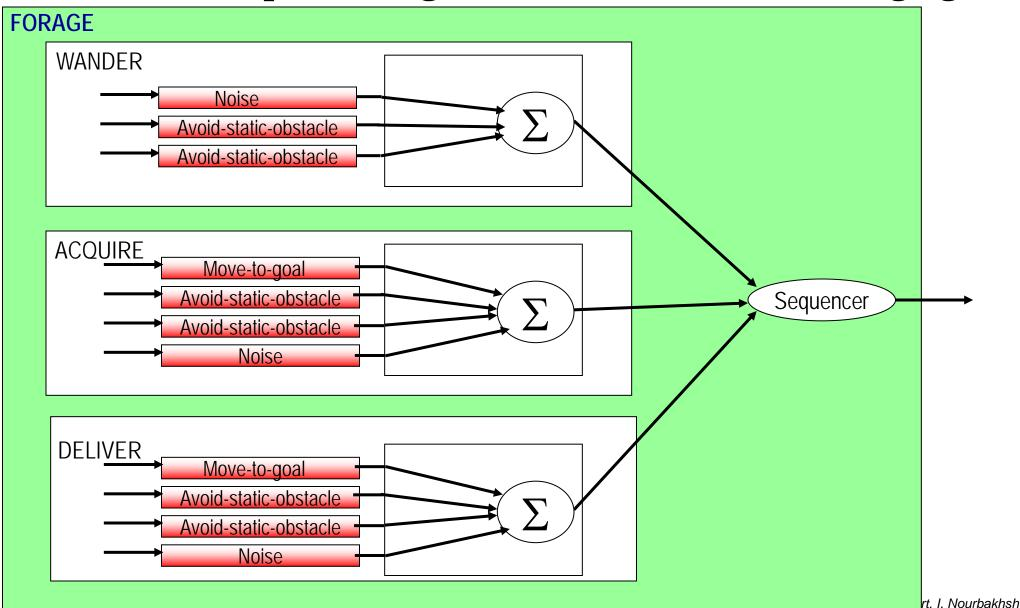


# **Sequencing of Motor Schemas**

- Can sequence motor schemas if one activity needs to be completed before another.
- Recall Foraging FSA diagram:



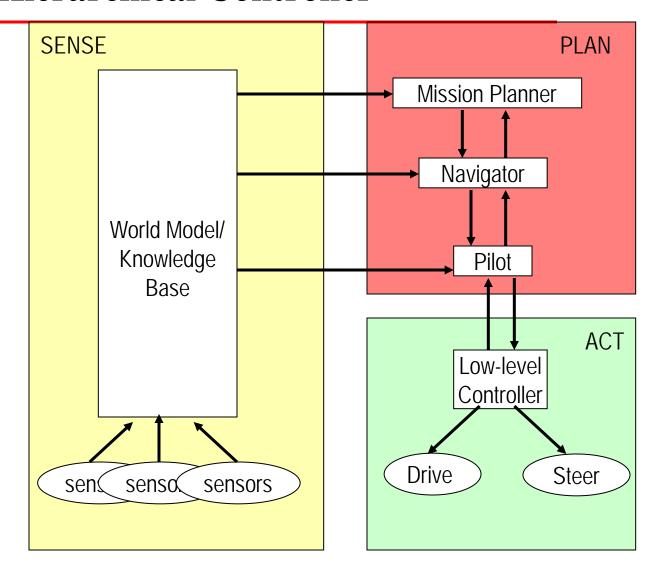
# Stimulus-Response Diagram for Schema-Based Foraging



# More generally – What do overall robot control architectures look like?

• One example: Nested Hierarchical Controller

## **Nested Hierarchical Controller**

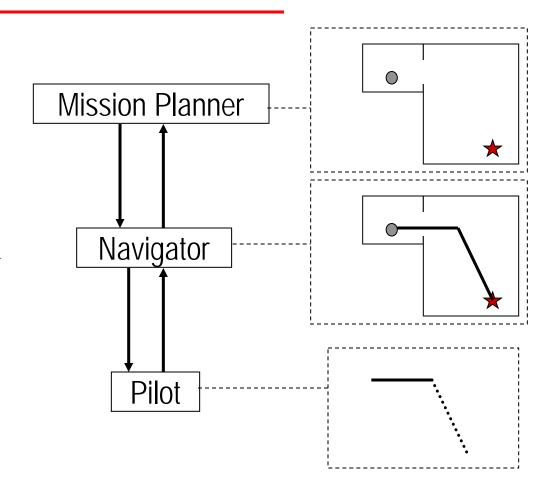


# Planning is Hierarchical

Uses map to locate self and goal

Generates path from current position to goal

Generates actions robot must execute to follow path segment



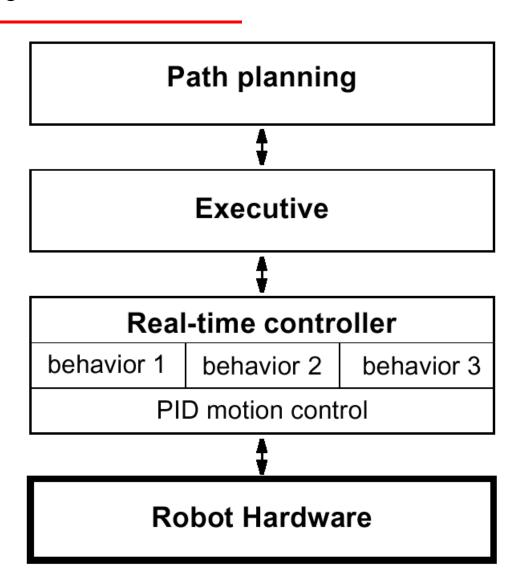
## Advantage/Disadvantage of NHC

- Advantage:
  - Interleaves planning and acting
    - o Plan is changed if world is different from expected

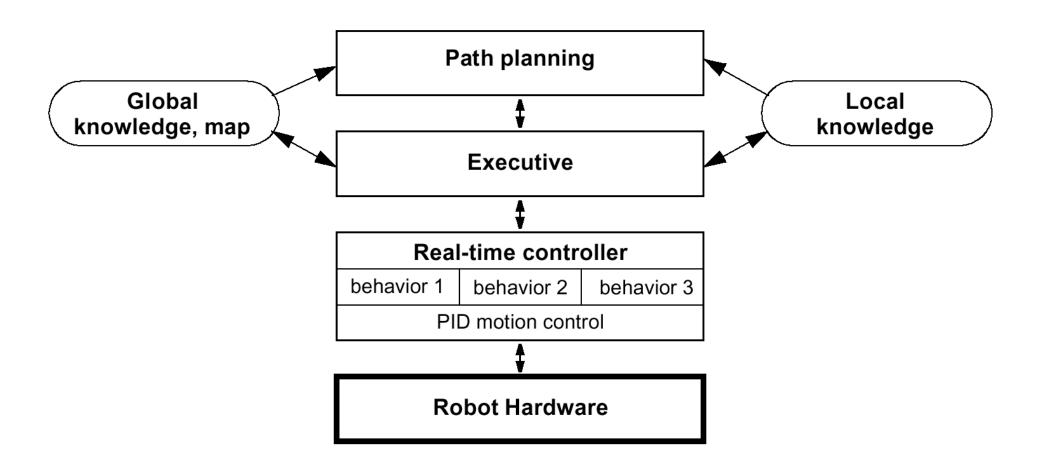
- Disadvantage:
  - > Planning decomposition is only appropriate for navigation tasks

## **General Tiered Architecture**

- Executive Layer
  - > activation of behaviors
  - > failure recognition
  - re-initiating the planner



# A Three-Tiered Episodic Planning Architecture.



• Planner is triggered when needed: e.g. blockage, failure

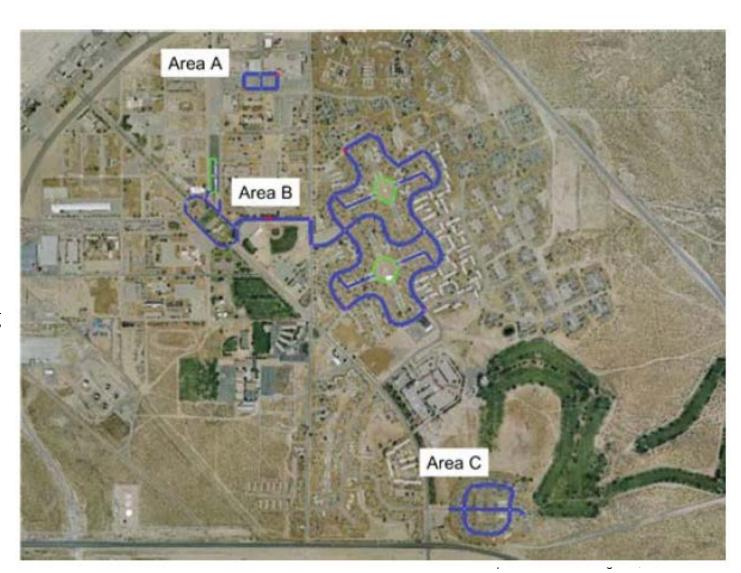
# Practical examples from DARPA Urban Challenge

#### • Objective:

Autonomous vehicle drives 97km through an urban environment, interacting with other moving vehicles and obeying the California Driver Handbook.

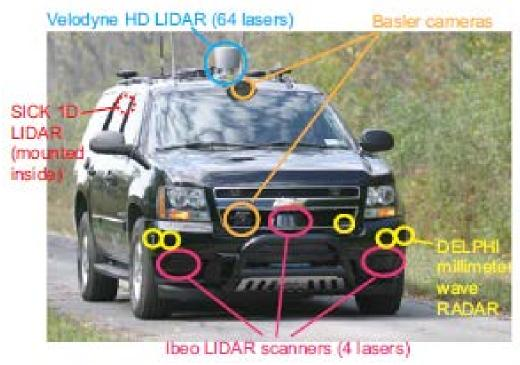
#### Qualification Event --

- Area A: tested merging with moving traffic
- Area B: tested navigation
- Area C: tested rerouting and intersection skills



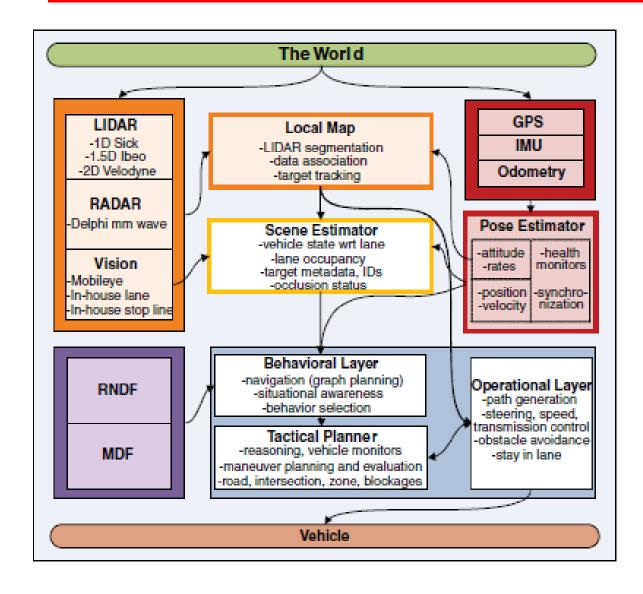
# **Example: DARPA Urban Challenge Vehicle Architecture**

## "Team Cornell's Skynet"





# **Skynet Architecture**



RNDF: Route network definition file

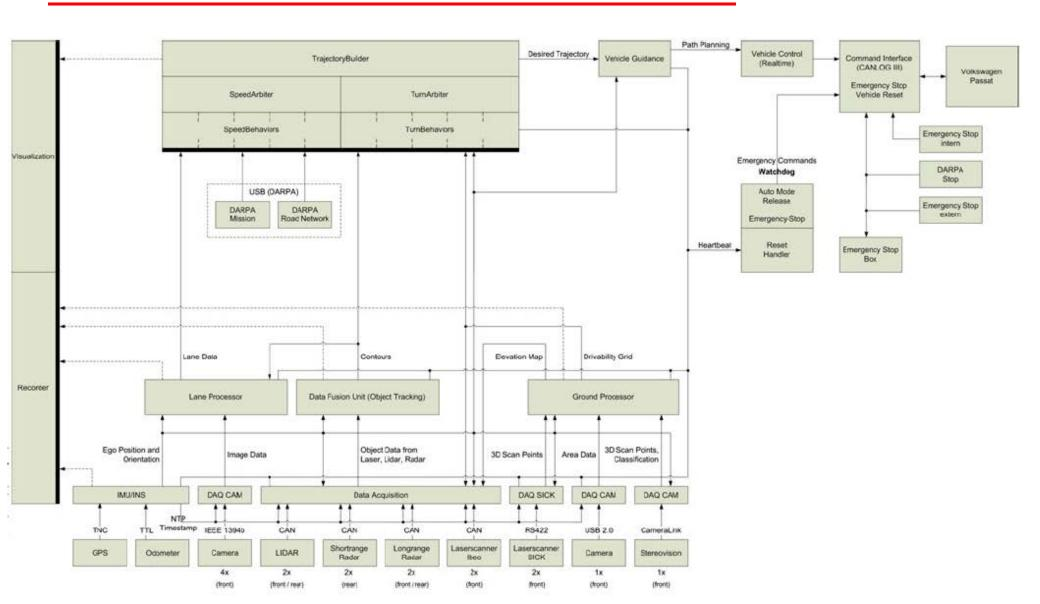
MDF: Mission data file

## **Another Urban Challenge Example**

"Caroline" (Germany)

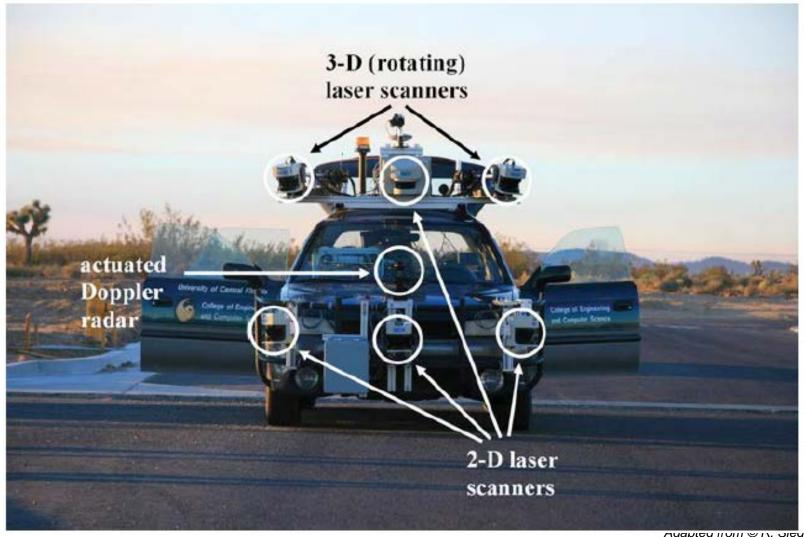


# **Example: "Caroline" Architecture**



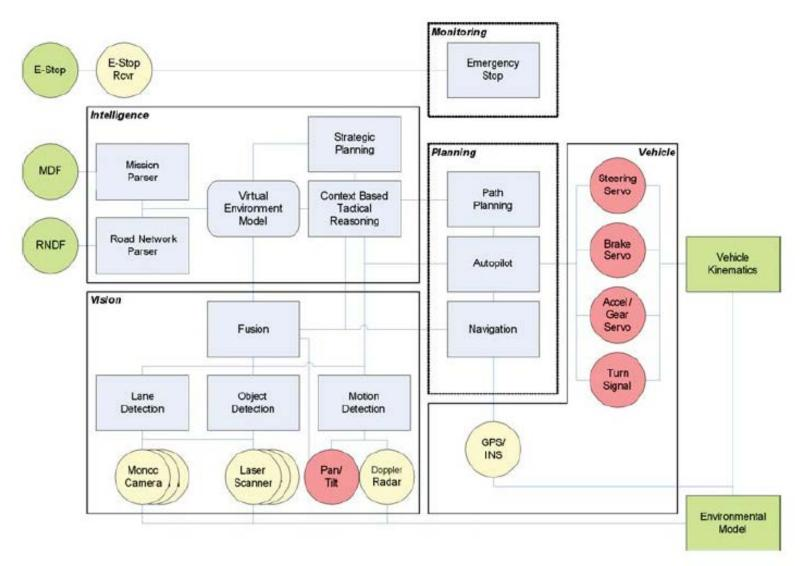
## Yet Another Urban Challenge Example

"Knight Rider" (Coleman, Old Dominion, U. Central Fla.)



Auapieu ாபா உரு. வச்ywart, I. Nourbakhsh

# **Example "Knight Rider" Architecture**



# **Bottom Line: Lots of Alternative Architecture Designs**

- No "one size fits all" approach
- Many approaches will work
- Design particular architecture to meet needs of given application